CSBA Fast Facts and Figures



2022–23 CSBA Membership





Local educational agencies (school districts, county offices of education and regional occupational centers/programs) are members of CSBA



PreK-12 public school students represented by CSBA member LEAs

California K-12 Public Education¹



- » This figure does not include county offices of education, state board of education charters, statewide benefit charter, state special schools or non-school locations
- » There are 6 common administration districts statewide (an elementary school district and a high school district governed by the same elected board)

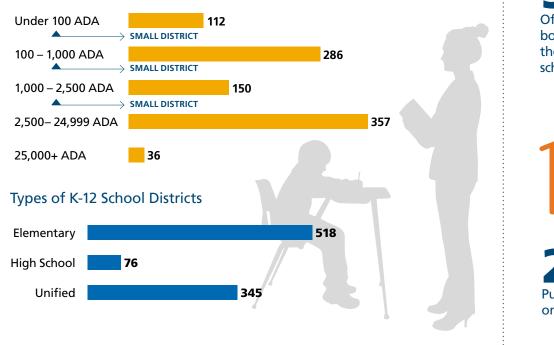
¹Source: California Department of Education



This includes 7 joint county offices and school districts: Alpine, Amador, Del Norte, Mariposa, Plumas, San Francisco and Sierra counties

(These 7 are also reflected in the total of 939 school districts)

Sizes of K-12 School Districts (based on average daily attendance)







Public K-12 districts have only one school

California K-12 Public School Governance²

4,976 Public school district and county board of education seats statewide

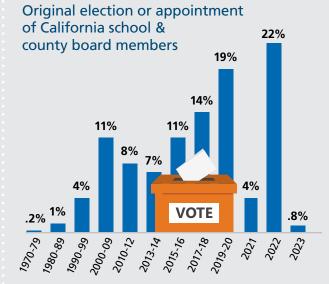
School and county governing board sizes

3 board seats

seats

seats



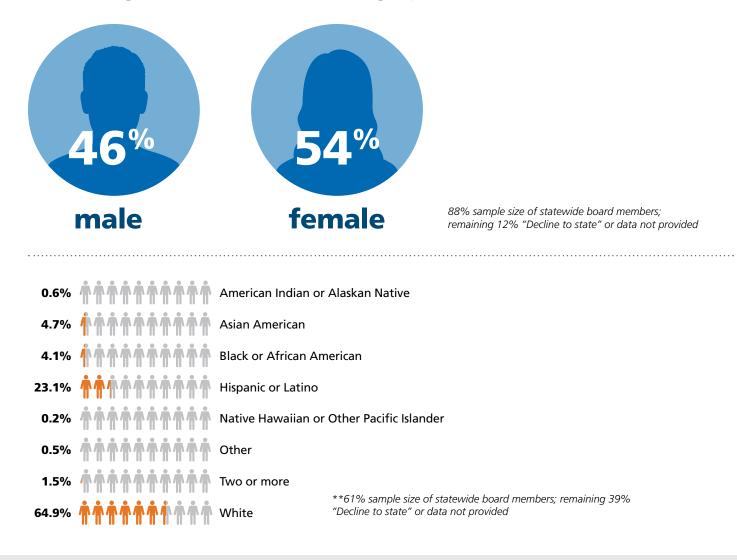


% of current school and county board members were elected or appointed between 2021 and 2023

²Source: CSBA Database



Governing Board Member Demographics



Did you know ...?

61% of current school and county trustees have either children or grandchildren currently attending California public schools.

73% of current trustees have achieved a college degree or graduate degree.

67% of trustees are currently employed full-time or part-time. **39%** of trustees were previously employed by a school district or county office of education, and 15% of trustees currently are.

Source: CSBA 2022–23 member census